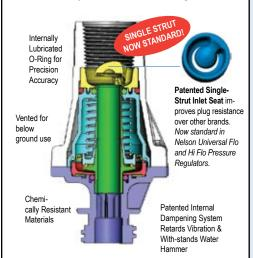




Cut-away of Pressure Regulator



TECHNICAL TIPS FOR REGULATING SYSTEMS

IMPORTANT: Allow approximately 5 PSI (.35 BAR) extra pressure in order for the regulator to function properly. For example, the minimum design pressure for a 20 PSI (1.4 BAR) pressure regulator is 25 PSI (1.7 BAR).

IMPORTANT: If your system is designed with Nelson sprinklers, use Nelson Pressure Regulators. Individual manufacturers' pressure regulator performance varies. Interchanging could result in inaccurate nozzle selection.



NELSON'S UNIVERSAL FLO AND HI FLO REGULATORS

The function of a pressure regulator is to fix a varying inlet pressure to a set outlet pressure, regardless of changes in the system pressure due to hydraulic conditions, elevation changes, pumping scenarios, etc. The benefits include a uniform depth of water application, controlled sprinkler performance (droplet size and throw distance), and flexibility in system operation.

FEATURES & BENEFITS:

SINGLE STRUT SEAT DESIGN STANDARD WITH UNIVERSAL

FLO. The new "single-strut" technology in the Universal Flo regulator minimizes "hair-pinning" of debris around the inlet seat, providing more plug resistance for systems operating in dirty water condtions.

PATENTED DAMPENING SYSTEM. The patented o-ring dampening system of all Nelson pressure regulators handles severe pressure surges to withstand water hammer.

WIDE FLOW RANGE. The Nelson Universal Pressure Regulator has a flow up to 12 GPM (2.7 M³/H) at 15 PSI (1.0 BAR) and above.

EXTENDED PERFORMANCE AND PRECISION ACCURACY.

Precision components coupled with an internally lubricated o-ring minimize frictional drag and hysteresis.

PRECISION MANUFACTURED. Made of the toughest chemically resistant materials. 100% tested for accuracy.

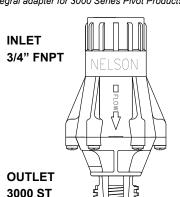
UNIVERSAL 3000 SERIES CONNECTION OPTION. Integral adapter connects directly into all Nelson 3000 Series Pivot Sprinklers and creates an easy to assemble, economical pivot sprinkler package.

➤ UNIVERSAL FLO and HIGH FLO — CONNECTIONS & PERFORMANCE

OUTLET 3/4" FNPT

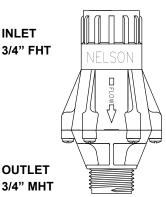
3000 SERIES PIVOT CONNECTION

(Integral adapter for 3000 Series Pivot Products)



HOSE THREAD CONNECTION

(Connections for Micro/Drip)



ORDERING SPECIFICATIONS: When ordering Nelson Pressure Regulators specify Pressure, Flow (Universal Flo or Hi Flo) & Connection (Inlet x Outlet). (Example: 10 PSI Hi Flo 3/4"FNPT x 3/4"FNPT.) **More connection options available — please contact Nelson factory for more information.**

UNIV	/ERSAI	L FLO RE	CONNECTIONS AVAILABLE			
PSI	BAR	GPM	M³/HR	3/4" FNPT 3/4" FNPT	3/4" FNPT 3/4" ST	3/4" FHT 3/4" MHT
6 10 15 20 25 30 40	0.41 0.70 1.0 1.4 1.7 2.0 2.8	0.5-8 0.5-10 0.5-12 0.5-12 0.5-12 0.5-12	0.11-1.82 0.11-2.27 0.11-2.72 0.11-2.72 0.11-2.72 0.11-2.72 0.11-2.72			
50	3.4	0.5-12	0.11-2.72	-	•	

HI-FLO REGULATOR					CONNECTIONS AVAILABLE		
	PSI	BAR	GPM	M³/HR	3/4" FNPT 3/4" FNPT	3/4" FNPT 3/4" ST	
	6	0.41	4-16	.91-3.63	•	•	
	10	0.70	4-16	.91-3.63	•	•	
	15	1.0	2-20	.45-4.54		•	
	20	1.4	2-20	.45-4.54	•	•	
	25	1.7	2-20	.45-4.54	•	•	
	30	2.0	2-20	.45-4.54	•	•	
	40	2.8	2-20	.45-4.54	•	•	
	50	3.4	2-20	.45-4.54			

WARRANTY AND DISCLAIMER: Nelson Pressure Regulators are warranted for one year from date of original sale to be free of defective materials and workmanship when used within the working specifications for which the products were designed and under normal use and service. The manufacturer assumes no responsibility for installation, removal or unauthorized repair of defective parts. The manufacturer is liability under this warranty is limited solely to replacement or repair of defective parts and the manufacturer will not be liable for any crop or other consequential damages resulting from defects or breach of warranty. THIS WARRANTY IS EXPRESSLY IN LIEU OF ALL OTHER WARRANTIES, EXPRESS OR IMPLIED, INCLUDING THE WARRANTIES OF MERCHANTABILITY AND FITNESS FOR PARTICULAR PURPOSES AND OF ALL OTHER OBLIGATIONS OR LIABILITIES OF MANUFACTURER. No agent, employee or representative of the manufacturer has authority to waive, alter or add to the provisions of this warranty, nor to make any representations or warranty not contained berein

This product may be covered by one or more of the following U.S. Patent No. 5257646 and other U.S. Patents pending or corresponding issued or pending foreign patents.

APPLICATION NOTES

Nelson Pressure Regulators can be used in a variety of applications (e.g. Center Pivot, Solid Set, Tree & Vine). Choose the proper pressure rating for your application.

Performance Tables. Contact the Nelson factory for detailed performance information.

Statement of Expected Performance. Nelson Pressure Regulators are accurate to 6% of the manufacturer's coefficient of variation.

Design Considerations. Maintain a 5 PSI (0.35 BAR) threshold above the nominal spring rated pressure.

CAUTION! Pressure regulators should be installed downstream from all shutoff valves.

M NELSON

Nelson Irrigation Corporation
848 Airport Rd., Walla Walla, WA 99362 USA
Tel: 509.525.7660 Fax: 509.525.7907 info@nelsonirrigation.com
Nelson Irrigation Corporation of Australia Pty. Ltd.
35 Sudbury Street, Darra QLD 4074 info@nelsonirrigation.com.au
Tel: +617 3715 8555 Fax: +617 3715 8666

WWW.NELSONIRRIGATION.COM